# The Annual Quality Assurance Report (AQAR) of the IQAC

### Part – A

Silicon Hills

Bhubaneswar

Patia

Odisha

AQAR for the year (for example 2013-14)

2017-18

# I. Details of the Institution

1.1 Name of the Institution

Silicon Institute Of Technology

1.2 Address Line 1

Address Line 2

City/Town

State

Pin Code

751024

Institution e-mail address

director@silicon.ac.in

Contact Nos.

9337360061

Name of the Head of the Institution:Dr. Jaideep TalukdarTel. No. with STD Code:8260333609Mobile:9051419777

Name of the IQAC Co-ordinator:

Dr. Siba Sankar Nayak

Mobile:

9861930033

IQAC e-mail address:

snayak@silicon.ac.in

1.3 NAAC Track ID (For ex. MHCOGN 18879)

OR

### 1.4 NAAC Executive Committee No. & Date:

(For Example EC/32/A&A/143 dated 3-5-2004. This EC no. is available in the right corner- bottom of your institution's Accreditation Certificate)

1.5 Website address:

Silicon.ac.in

Web-link of the AQAR:

www.silicon.ac.in/AQAR2017-18

**ORCOGN 14398** 

For ex. http://www.ladykeanecollege.edu.in/AQAR2012-13.doc

1.6 Accreditation Details

| Sl. No.  | Cycle                 | Cycle Grade | CGPA | Year of       | Validity |
|----------|-----------------------|-------------|------|---------------|----------|
| SI. INO. | Cycle                 |             |      | Accreditation | Period   |
| 1        | 1 <sup>st</sup> Cycle | A           | 3.04 | 2014          | 5 YEARS  |
| 2        | 2 <sup>nd</sup> Cycle |             |      |               |          |
| 3        | 3 <sup>rd</sup> Cycle |             |      |               |          |
| 4        | 4 <sup>th</sup> Cycle |             |      |               |          |

1.7 Date of Establishment of IQAC :

DD/MM/YYYY

27/01/2012

1.8 Details of the previous year's AQAR submitted to NAAC after the latest Assessment and Accreditation by NAAC ((for example AQAR 2010-11submitted to NAAC on 12-10-2011)

i. AQAR \_\_\_\_2012-13 submitted to \_NAAC on 7/10/2013 (DD/MM/YYYY)

ii. AQAR\_13-14 submitted to NAAC on 5/10/2014 (DD/MM/YYYY)

iii. AQAR\_\_\_14-15 submitted to NAAC ON 14/7/2015 (DD/MM/YYYY)

iv. AQAR\_15-16 submitted to NAAC on 21/07/2016 (DD/MM/YYYY)

v. AQAR\_16-17 submitted to NAAC ON 5/08/2017 (DD/MM/YY)

| 1.9 Institutional Status |                              |
|--------------------------|------------------------------|
| University               | State Central Deemed Private |
| Affiliated College       | Yes v No                     |

| Constituent College Yes No   |       |
|--|-------|
| Autonomous college of UGC Yes No   |       |
| Regulatory Agency approved Institution Yes AICTE NO  |       |
| Eg. (AICTE, BCI, MCI, PCI, NCI)  |       |
| Type of Institution Co-education V Men Women   |       |
| Urban v Rural Tribal   |       |
| Financial Status Grant-in-aid UGC 2(f) UGC 12B   |       |
| Grant-in-aid + Self Financing Totally Self-financing   | ]     |
| 1.10 Type of Faculty/Programme   |       |
| Arts Science Commerce Law PEI (Phys Edu)   |       |
| TEI (Edu) Engineering V Health Science Management  |       |
| Others (Specify)   |       |
| 1.11 Name of the Affiliating University (for the Colleges) Biju Patnaik University Of Technology, Rourkela, Odis | sha   |
| 1.12 Special status conferred by Central/ State Government UGC/CSIR/DST/DBT/ICMF                                 | R etc |
| Autonomy by State/Central Govt. / University YES   |       |
| University with Potential for Excellence NO UGC-CPE  | NO    |
| DST Star Scheme NO UGC-CE  | NO    |
|  |       |
| UGC-Special Assistance Programme NO DST-FIST   | NO    |

Silicon Institute of Technology, Bhubaneswar, Odisha.

| UGC-Innovative PG programmes    | NO  | Any other ( <i>Specify</i> ) | NO |
|---------------------------------|-----|------------------------------|----|
| UGC-COP Programmes              | NO  |                              |    |
| 2. IQAC Composition and Activit | ies |                              |    |

| 2.1 No. of Teachers   | 8                       |
|---|-------------------------|
| 2.2 No. of Administrative/Technical staff                                   | 1                       |
| 2.3 No. of students   | 1                       |
| 2.4 No. of Management representatives                                       | 3                       |
| 2.5 No. of Alumni   | 1                       |
| 2. 6 No. of any other stakeholder and<br>Community representatives          | 1                       |
| 2.7 No. of Employers/ Industrialists  | 1                       |
| 2.8 No. of other External Experts   | 1                       |
| 2.9 Total No. of members  | 17                      |
| 2.10 No. of IQAC meetings held  | 03 per year             |
| 42.11 No. of meetings with various stakeholders:                            | No. 2 Faculty           |
| Non-Teaching Staff Students 14  | Alumni 1 Others 02      |
| 2.12 Has IQAC received any funding from UGC d<br>If yes, mention the amount | luring the year? Yes No |
|   |                         |

٧

#### 2.13 Seminars and Conferences (only quality related)

(i) No. of Seminars/Conferences/ Workshops/Symposia organized by the IQAC

|     | Total Nos.     International     National     State     3     Institution Level  |
|-----|--|
|     | (ii) Themes Post Accreditation works for Quality Improvements  |
| 2.1 | 4 Significant Activities and contributions made by IQAC  |
|     | 1. Analysis of student performance & try to bridge the gap between the target and attainment level for each course.                      |
|     | 2. The External Academic Audit for the year 2017-18 was conducted on 26/03/2018 & the internal Audit conducted in the month of Feb.2018. |
|     | 3. Academic calendar prepared & monitored as a benchmark for various academic activities.  |
|     | 4. Encourage various FD Programmes.  |
|     | 5. Successful visit by UGC & NBA Team conducted.   |
|     |  |

6. Feedback mechanism activated with the participation of various stakeholders.

7. Post NBA Accreditation and Autonomous works carried out for the next academic session under autonomy.

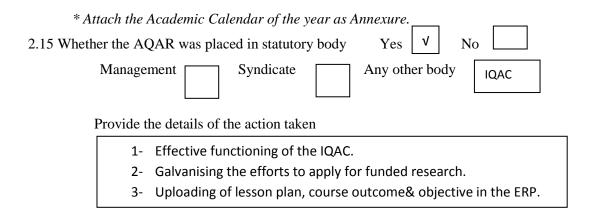
8. Suggested improvements in the Machine to Machine Laboratory (M2M Lab) for greater participation of students and followed the work done.

9. Suggested improvement in infrastructure for organization workshops, conferences and ensured the work done.

#### 2.15 Plan of Action by IQAC/Outcome

The plan of action chalked out by the IQAC in the beginning of the year towards quality enhancement and the outcome achieved by the end of the year \*

| Plan of Action                                | Achievements  |
|---|---|
| 1-Effective student centric learning process. | Improvement in various quality parameters like<br>increase in the number of all clear subjects and<br>average SGPA.   |
| 2-Inducing research culture                   | Substantial increase in the number of good<br>Publications. More multidisciplinary projects<br>undertaken under SRPS. |
| 3-Promoting skill-based courses.              | Conduction of skill-based invited TALKS & Workshops at the department level   |



Part – B

# Criterion – I

# I. Curricular Aspects

| Level of the<br>Programme | Number of<br>existing<br>Programmes | Number of<br>programmes added<br>during the year | Number of<br>self-financing<br>programmes | Number of value<br>added / Career<br>Oriented<br>programmes |
|---------------------------|-------------------------------------|--|---|---|
| PhD                       |                                     |  |   |   |
| PG                        | 04                                  | 0  | 04  |   |
| UG                        | 05                                  | 0  | 05  |   |
| PG Diploma                |                                     |  |   |   |
| Advanced Diploma          |                                     |  |   |   |
| Diploma                   |                                     |  |   |   |
| Certificate               |                                     |  |   |   |
| Others                    |                                     |  |   |   |
| Total                     | 09                                  | 0  | 09  |   |
| Interdisciplinary         |                                     |  |   |   |
| Innovative                |                                     |  |   |   |

1.1 Details about Academic Programmes

1.2 (i) Flexibility of the Curriculum: CBCS/Core/Elective option / Open options (ii) Pattern of programmes:

| Pattern   | Number of programmes |
|-----------|----------------------|
| Semester  | 09                   |
| Trimester |                      |
| Annual    |                      |

| 1.3 Feedback from stakeholders* | Alumni | <br>Parents | <br>Employers | <br>Students | $\checkmark$ |   |
|---------------------------------|--------|-------------|---------------|--------------|--------------|---|
|                                 |        |             |               |              |              | , |

(On all aspects)

| Mode of feedback | : | Online | $\checkmark$ | Manual |  | Co-operating schools (for PEI) |  |  |
|------------------|---|--------|--------------|--------|--|--------------------------------|--|--|
|------------------|---|--------|--------------|--------|--|--------------------------------|--|--|

\*Please provide an analysis of the feedback in the Annexure

1.4 Whether there is any revision/update of regulation or syllabi, if yes, mention their salient aspects.

Changes /revisions are done by the University, where some of our faculty members are involved as members of Boards of Studies. Several suggestions regarding syllabi of various courses are sent to the University.

In addition to the above the ground work of the Syllabus Structures for all programs run in the Institute are completed, pending the Autonomy application with UGC.

1.5 Any new Department/Centre introduced during the year. If yes, give details.

No

# **Criterion – II**

# 2. Teaching, Learning and Evaluation

| 2.1 Total No. of  | Total | Asst. Professors | Associate Professors | Professors | Others |
|-------------------|-------|------------------|----------------------|------------|--------|
| permanent faculty | 134   | 95               | 24                   | 15         |        |

45

2.2 No. of permanent faculty with Ph.D.

| 2.3 No. of Faculty Positions<br>Recruited (R) and Vacant (V) | Asst.<br>Professors |    | Associate<br>Professors |   | Professors |   | Others |   | Total |    |
|--|---------------------|----|-------------------------|---|------------|---|--------|---|-------|----|
| during the year  | R                   | V  | R                       | V | R          | V | R      | V | R     | V  |
|  | 96                  | 11 | 23                      | 7 | 7          | 5 |        |   | 126   | 23 |

2.4 No. of Guest and Visiting faculty and Temporary faculty

02

2.5 Faculty participation in conferences and symposia:

| No. of Faculty   | International level | National level | State level |
|------------------|---------------------|----------------|-------------|
| Attended         | 5                   | 51             | 15          |
| Presented papers | 20                  | 12             | 11          |
| Resource Persons | 0                   | 06             | 07          |

2.6 Innovative processes adopted by the institution in Teaching and Learning:

- Non negotiable academic calendar
- Student centric learning methods followed
- Faculty advisory system is improved with a system driven process
- Internal assessment based on course outcomes designed
- Preparatory classes for slow learners
- 2.7 Total No. of actual teaching days during this academic year

180

- 2.8 Examination/ Evaluation Reforms initiated by the Institution (for example: Open Book Examination, Bar Coding, Double Valuation, Photocopy, Online Multiple Choice Questions)
- 1- Online multiple choice questions for quiz tests.
- 2- Question Bank created & available for students for internal & Univ. Exam.
- 2.9 No. of faculty members involved in curriculum restructuring/revision/syllabus development as member of Board of Studies/Faculty/Curriculum Development workshops
- 2.10 Average percentage of attendance of students

# 80

#### 2.11 Course/Programme wise

distribution of pass percentage :

| Title of the<br>Programme | Total no. of students |               | Ι     | Division |       |        |
|---------------------------|-----------------------|---------------|-------|----------|-------|--------|
| C                         | appeared              | Distinction % | I %   | II %     | III % | Pass % |
| AEI                       | 35                    | 68            | 85.7  |          |       | 85.71  |
| CSE                       | 97                    | 61.86         | 83.51 |          |       | 83.51  |
| EEE                       | 112                   | 59.82         | 78.57 |          |       | 81.33  |
|                           |                       |               |       |          |       |        |
| ECE                       | 150                   | 62            | 81.33 |          |       | 81     |
| IT                        | 45                    | 28.89         | 62.22 |          |       | 62.2   |
| MCA                       | 32                    | 81.25         | 90.63 |          |       | 90.6   |

2.12 How does IQAC Contribute/Monitor/Evaluate the Teaching & Learning processes:

1-Developement of quality benchmark for various academic & administrative activities

2-The IQAC has encouraged the faculties for research, publications & other activities.

3-Proper documentation of activities at the department & institute level through improvement in the Institute's ERP

4-Yearly academic audit by external experts & implementation of the recommendations

5-Creation of question banks for each course for students

#### 2.13 Initiatives undertaken towards faculty development

| Faculty / Staff Development Programmes         | Number of faculty<br>benefitted |
|--|---------------------------------|
| Refresher courses                              |                                 |
| UGC – Faculty Improvement Programme            |                                 |
| HRD programmes                                 | 37                              |
| Orientation programmes                         | 37                              |
| Faculty exchange programme                     |                                 |
| Staff training conducted by the university     |                                 |
| Staff training conducted by other institutions | 8                               |
| Summer / Winter schools, Workshops, etc.       | 41                              |
| Others   |                                 |

#### 2.14 Details of Administrative and Technical staff

| Category             | Number of<br>Permanent<br>Employees | Number of<br>Vacant<br>Positions | Number of<br>permanent<br>positions filled<br>during the Year | Number of<br>positions filled<br>temporarily |
|----------------------|-------------------------------------|----------------------------------|---|--|
| Administrative Staff | 179                                 | 04                               | 01  | 01   |
| Technical Staff      | 43                                  | 04                               | 02  |  |

# Criterion – III

### 3. Research, Consultancy and Extension

3.1 Initiatives of the IQAC in Sensitizing/Promoting Research Climate in the institution

- 1- Interdisciplinary research cell established.
- 2- Monitoring research activities through RCC (Research Coordination Committee)
- 3- Facilities & assistance provided for R&D as seed money through Silicon Research Promotion Scheme (SRPS).
- 4- Subscription of on line journals for R&D.

#### 3.2 Details regarding major projects

|                     | Completed | Ongoing | Sanctioned | Submitted |
|---------------------|-----------|---------|------------|-----------|
| Number              |           |         |            |           |
| Outlay in Rs. Lakhs |           |         |            |           |

#### 3.3 Details regarding minor projects

|                     | Completed | Ongoing | Sanctioned | Submitted |
|---------------------|-----------|---------|------------|-----------|
| Number              |           |         |            |           |
| Outlay in Rs. Lakhs |           |         |            |           |

#### 3.4 Details on research publications

|                          | International | National | Others |
|--------------------------|---------------|----------|--------|
| Peer Review Journals     | 44            | 0        | 04     |
| Non-Peer Review Journals | 0             | 0        |        |
| e-Journals               | 0             | 0        |        |
| Conference proceedings   | 32            | 06       |        |

3.5 Details on Impact factor of pub industry and other organisations

Range

15

3.6 Research funds sanctioned and received from various funding agencies, industry & other organisations

| Nature of the Project                            | Duration<br>Year | Name of the funding Agency | Total grant sanctioned | Received |
|--|------------------|----------------------------|------------------------|----------|
| Major projects                                   |                  |                            |                        |          |
| Minor Projects                                   |                  |                            |                        |          |
| Interdisciplinary Projects                       |                  |                            |                        |          |
| Industry sponsored                               |                  |                            |                        |          |
| Projects sponsored by the<br>University/ College | 17-18            | SIT                        |                        |          |
| Students research projects                       |                  |                            |                        |          |

|        | (other than compulsory by the | e University) |                |                   |               |                   |            |         |
|--------|-------------------------------|---------------|----------------|-------------------|---------------|-------------------|------------|---------|
|        | Any other(Specify)            | )             |                |                   |               |                   |            |         |
|        | Total                         |               |                |                   |               |                   |            |         |
| 3.7 N  | o. of books published         | d i) Wit      | h ISBN No.     | 02                | Chapters in E | dited Bo          | ooks 03    |         |
|        |                               | ii) Wit       | hout ISBN N    | No.               |               |                   |            |         |
| 3.8 N  | o. of University Depa         | artments      | receiving fu   | nds from          |               |                   |            |         |
|        |                               | UGC-S<br>DPE  | AP             | CAS               |               | Г-FIST<br>T Schen | ne/funds   |         |
| 3.9 Fo | or colleges                   | Autonor       | my             | CPE               | DB            | T Star S          | cheme      |         |
|        |                               | INSPIR        | E              | CE                | Any           | Other             | (specify)  |         |
| 3.10 I | Revenue generated th          | nrough co     | nsultancy      |                   |               |                   |            |         |
| 3.11   | No. of conferences            | Γ             | Level          | International     | National      | State             | University | College |
| or     | ganized by the Institu        | ution         | Number         | 1                 | 03            | 05                |            | 08      |
|        |                               |               | Sponsoring     | IEEE, ISTE,       | DST,          |                   |            |         |
|        |                               |               | agencies       | AICTE,OITS        | Institution   |                   |            |         |
|        |                               |               |                |                   |               |                   |            |         |
| 3.12 1 | No. of faculty served         | as exper      | ts, chairperso | ons or resource j | persons 09    |                   |            |         |
| 3.13 1 | No. of collaborations         |               | Internati      | onal 01 N         | ational 03    | An                | y other    |         |
| 3.14 1 | No. of linkages create        | ed during     | this year      | 01                |               |                   |            |         |
| 3.15   | Fotal budget for resea        | arch for c    | urrent year i  | n lakhs :         |               |                   |            | _       |
| Fre    | om Funding agency             |               | From           | n Management o    | f University/ | College           |            |         |
| То     | otal                          |               |                |                   |               |                   |            |         |
|        |                               |               |                |                   |               |                   |            |         |
|        | l                             |               |                |                   |               |                   |            |         |
|        | No. of patents receiv         |               |                |                   |               |                   |            |         |

#### 3.17 No. of research awards/ recognitions received by faculty and research fellows Of the institute in the year

|        | Total      | International                     | National      | State    | University     | Dist    | College     |                      |  |
|--------|------------|-----------------------------------|---------------|----------|----------------|---------|-------------|----------------------|--|
|        |            |                                   |               |          |                |         |             | ]                    |  |
|        |            | culty from the l<br>Ph. D. Guides | institution   |          | 14             |         |             |                      |  |
| a      | nd stude   | ents registered u                 | inder them    |          | 42             |         |             |                      |  |
| 3.19 N | lo. of Ph  | n.D. awarded by                   | / faculty fro | om the l | Institution    | 02      |             |                      |  |
| 3.20 N | lo. of Re  | esearch scholar                   | s receiving   | the Fell | lowships (Nev  | wly en  | rolled + ex | xisting ones)        |  |
|        | J          | IRF                               | SRF           | Pr       | oject Fellows  |         | Any o       | other                |  |
| 3.21 N | lo. of stu | idents Participa                  | ted in NSS    | events   | :              |         |             |                      |  |
|        |            |                                   |               |          | Universit      | y level |             | State level          |  |
|        |            |                                   |               |          | National       | level   |             | International level  |  |
| 3.22 N | lo. of st  | udents particip                   | ated in NCO   | C event  | s:             |         |             |                      |  |
|        |            |                                   |               |          | Universit      | ty leve | 1           | State level          |  |
|        |            |                                   |               |          | National       | level   |             | International level  |  |
| 3.23 N | lo. of A   | wards won in N                    | NSS:          |          |                |         |             |                      |  |
|        |            |                                   |               |          | Universit      | y level |             | State level          |  |
|        |            |                                   |               |          | National       | level   |             | International level  |  |
| 3.24 N | lo. of A   | wards won in N                    | NCC:          |          |                |         |             |                      |  |
|        |            |                                   |               |          | Universit      | y level |             | State level          |  |
|        |            |                                   |               |          | National       | level   |             | International level  |  |
| 3.25 N | lo. of Ex  | tension activiti                  | es organize   | ed       |                |         |             |                      |  |
|        | Univ       | ersity forum                      |               | College  | e forum        |         |             |                      |  |
|        | NCC        |                                   |               | NSS      |                |         | Any         | other 03             |  |
| 3.26 N | lajor Ac   | tivities during                   | the year in   | the sph  | ere of extensi | on acti | vities and  | Institutional Social |  |

- Blood donation camp & AIDS awareness programmes organised regularly by the RED RIBON Club.
- Green club organises Tree plantation programmes.

Responsibility

• Volunteers under the banner of Student Council organises health& education awareness programmes in the nearby areas.

# **Criterion – IV**

# 4. Infrastructure and Learning Resources

4.1 Details of increase in infrastructure facilities:

| Facilities   | Existing   | Newly created | Source of<br>Fund | Total  |
|--|------------|---------------|-------------------|--------|
| Campus area  | 18.376 acr |               | own               | 18.376 |
| Class rooms  | 5034.15m   |               | own               |        |
| Laboratories   | 6026.46m   |               | own               |        |
| Seminar Halls  |            |               | own               |        |
| No. of important equipments purchased $(\geq 1-0 \text{ lakh})$ during the current year. | 71         | 15            | own               | 86     |
| Value of the equipment purchased<br>during the year (Rs. in Lakhs)                       |            | 87 lakh       | own               |        |
| Auditorium   |            | 441 sqm       | Own               | 441sqm |

#### 4.2 Computerization of administration and library

- ERP system fully operational in administration
- Library including attendance, issue & deposit of books
- Digital library with all facilities
- Online journals available for R&D.
- Member of Digital Library of INDIA.
- ERP is operational in store & purchase related work including issue of indent, purchase order, payment.

#### 4.3 Library services:

|                 | Existing |        | Newly added |        | Total |        |
|-----------------|----------|--------|-------------|--------|-------|--------|
|                 | No.      | Value  | No.         | Value  | No.   | Value  |
| Text Books      | 1752     | 456631 | 223         | 111058 | 1985  | 739139 |
| Reference Books | 544      | 266246 | 120         | 52532  | 664   | 328778 |
| e-Books         |          |        |             |        |       |        |
| Journals        | 221      | 220753 | 41          | 54621  | 262   | 275284 |

| e-Journals               | 08  | 4227283 | 03  | 1728734 | 11  | 5956017 |
|--------------------------|-----|---------|-----|---------|-----|---------|
| Digital Database         |     |         |     |         |     |         |
| CD & Video               | 200 |         | 100 |         | 300 |         |
| Others (specify)journals |     |         |     |         |     |         |

4.4 Technology up gradation (overall)

|          | Total<br>Computers | Computer<br>Labs | Internet | Browsing<br>Centres | Computer<br>Centres | Office | Depart-<br>ments | Others |
|----------|--------------------|------------------|----------|---------------------|---------------------|--------|------------------|--------|
| Existing | 791                | 428              | 54       |                     |                     | 54     | 245              |        |
| Added    | 07                 | 07               | 0        |                     |                     | 0      | 0                |        |
| Total    | 798                | 435              | 54       |                     |                     | 54     | 245              |        |

4.5 Computer, Internet access, training to teachers and students and any other programme for technology upgradation (Networking, e-Governance etc.)

1- The campus is WI-FI enabled with teachers & students getting the facility with prior permission.

2-Availability of on line resource material such as NPTEL video lecture.

3-The college is a member of the National Digital Library.

4-There is a Remote centre for various academic related courses offered by HRD Ministry.

#### 4.6 Amount spent on maintenance in lakhs :

| i) ICT                                   | 63.42  |
|--|--------|
| ii) Campus Infrastructure and facilities | 94.84  |
| iii) Equipments                          | 5.5    |
| iv) Others                               | 11.35  |
| Total :                                  | 175.35 |

# Criterion – V 5. Student Support and Progression

5.1 Contribution of IQAC in enhancing awareness about Student Support Services

1-Faculty Advisory system strengthened to get in touch with the students directly by looking after their academic & other problems.

2-Student feedback mechanism process has been improved further.

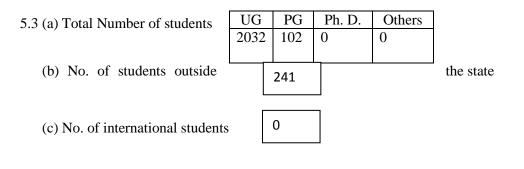
3-Efforts are being made to help the slow learners in the form of doubt clearing classes.

4- Graduate/ Alumni survey report discussed & actions taken there of.

5.2 Efforts made by the institution for tracking the progression

1-Continuous evaluation provides scope to counsel students with feedback to improve their performance & behaviour.

2-The student counsellor, faculty advisor, subject teacher & the HOD keep a track on the activity of a student at their individual levels.



| Last Year |                  |    |     | This Year                |       |         |    |    |     |                          |       |
|-----------|------------------|----|-----|--------------------------|-------|---------|----|----|-----|--------------------------|-------|
| General   | SC               | ST | OBC | Physically<br>Challenged | Total | General | SC | ST | OBC | Physically<br>Challenged | Total |
| 403       | 21               | 03 | 116 | 0                        | 521   | 449     | 15 | 02 | 78  | 0                        | 544   |
|           | Demand ratio Dro |    |     | Dropo                    | ut %  |         |    |    |     |                          |       |

5.4 Details of student support mechanism for coaching for competitive examinations (If any

1-pre – placement classes conducted from 5<sup>th</sup> sem for campus placement.

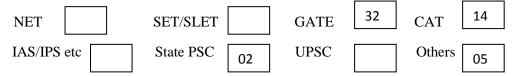
2-Books and other study materials available for competitive examination.

3-Special classes conducted in soft skill, reasoning for helping students

No. of students beneficiaries



5.5 No. of students qualified in these examinations



5.6 Details of student counselling and career guidance

- Academic counselling by the Faculty Advisor, Dean, HOD regularly for slow learners & career guidance for others.
- Personal counselling by the student counsellor regarding problems related to personal, career issues.
- The Industry Interface Cell conducts the placement related activities & support for all students such as:
  - Pre placement training for students.
  - Skill development training.
  - Personality dev. Training;
  - o Pre placement Talk
  - GATE Preparatory classes.
  - GD & Mock interview.
  - Infosys campus connect programme.

No. of students benefitted

470

5.7 Details of campus placement

|                                       | On campus                          |                              |                           |  |  |
|---------------------------------------|------------------------------------|------------------------------|---------------------------|--|--|
| Number of<br>Organizations<br>Visited | Number of Students<br>Participated | Number of<br>Students Placed | Number of Students Placed |  |  |
| 21                                    | 404                                | 253                          | 32                        |  |  |

#### 5.8 Details of gender sensitization programmes

➢ Women's Grievance cell established & functional.

#### 5.9 Students Activities

5.9.1 No. of students participated in Sports, Games and other events

| State/ University level   | 72 Nati         | ional level | 01 | International level |  |
|---------------------------|-----------------|-------------|----|---------------------|--|
|                           |                 |             |    |                     |  |
| No. of students participa | ted in cultural | events      |    |                     |  |

#### 5.9.2 No. of medals /awards won by students in Sports, Games and other events

| Sports : State/ University level  | 14 | National level | International level |  |
|-----------------------------------|----|----------------|---------------------|--|
| Cultural: State/ University level |    | National level | International level |  |

#### 5.10 Scholarships and Financial Support

|   | Number of students | Amount  |
|---|--------------------|---------|
| Financial support from institution                                      | 6                  | 72000   |
| Financial support from government                                       | 630                | 8458654 |
| Financial support from other sources                                    |                    |         |
| Number of students who received<br>International/ National recognitions |                    |         |

#### 5.11 Student organised / initiatives

| Fairs   | : State/ University level      | 02        | National level |    | International level |  |
|---------|--------------------------------|-----------|----------------|----|---------------------|--|
| Exhibit | tion: State/ University level  | 02        | National level |    | International level |  |
| 5.12    | No. of social initiatives unde | rtaken by | the students   | 03 |                     |  |

T

5.13 Major grievances of students (if any) redressed: <u>03</u> (major grievances are addressed by Dean (student Affairs), Dean (Academics), Faculty in charge (Residence)

# **Criterion – VI**

### 6. Governance, Leadership and Management

6.1 State the Vision and Mission of the institution

#### Vision:

To become a centre of excellence in the field of technical education and research and make students responsible citizens

#### Mission:

To provide the best of technical skills, professional ethics and human values in enriching the disciplines of Science, Engineering and Technology for Nation building. To promote Science, Technology and Innovation towards social development

#### 6.2 Does the Institution has a management Information System

Yes, participatory administrative structure maintained, processed and addressed through ERP, Library, canteen, finance, purchase, store & maintenance work is done through ERP.

6.3 Quality improvement strategies adopted by the institution for each of the following:

#### 6.3.1 Curriculum Development

Curriculum is designed by the university but suggestions from each department collected and intimated to the Board of Studies of the university.

2- Under Autonomy rules & regulations have been framed as per the guidelines for various academic activities including curriculum development.

#### 6.3.2 Teaching and Learning

- 1- Learner-centric education approach through appropriate methodologies like academic calendar, interactive techniques, sessional classes.
- 2- Use of teaching-learning aids & application of ICT resources makes teaching effective for students.
- 3- Computerised central library & e- resources much effective for teachers & students.
- 4- Non-negotiable academic calendar,
- 5- Standard guidelines for teachers to prepare lesson plan, model questions & answers, course handouts.

#### 6.3.3 Examination and Evaluation

1-Continuous internal assessment done as per university norms & result intimated to parents through SMS/ERP.

2-A proper Examination system has been devised for Autonomous system starting with question setting, examination, evaluation, publication through our own ERP.

#### 6.3.4 Research and Development

1- Mechanism to promote research culture, publications & professional development among teachers for quality enhancement.

2-Research cell headed by Dean (Research) monitors research activities, encourages participation & conduction of seminars/ FDP/ WS./Funding Research.

3- Incentives for publication/ Silicon Research Promotion Scheme in place/Paid leave for research allowed.

4- Innovation cell set up for looking into various projects by students & faculties, participation in various events such as Hackathons.

#### 6.3.5 Library, ICT and physical infrastructure / instrumentation

1-Use of ICT in education, e-library, more budgetary support for maintenance& infrastructure

2-E- library, facility for E-documentation of study materials, facility for printing, National Digital Library access available for teachers & students.

#### 6.3.6 Human Resource Management

- Welfare schemes for staff
- various training programs for staff
- Mechanism for performance assessment of all staff in place.

#### 6.3.7 Faculty and Staff recruitment

Recruitment process through advertisement, scrutiny, transparent interview by board.

- 6.3.8 Industry Interaction / Collaboration
  - Collaboration with Sankalp Semiconductor & Perfectus, USA for technological consultancy
  - Industry Interface cell organises expert talk & interactive sessions with industry people.
  - Setting up of Innovation Cell.
- 6.3.9 Admission of Students

Admission according to the guidelines of state govt/AICTE/JEE(Main)

| 6.4 Welfare schemes for  | Teaching     | EPF, Group Health Insurance,<br>Laptop, Vehicle scheme &<br>Housing Scheme, |
|--|--------------|---|
|  | Non teaching | EPF, ESI, Laptop & Vehicle<br>scheme, Group Health<br>Insurance.            |
|  | Students     | Institutional scholarship   |
| <ul><li>6.5 Total corpus fund generat</li><li>6.6 Whether annual financial</li></ul> |              | Yes 🗸 No  |

#### 6.7 Whether Academic and Administrative Audit (AAA) has been done?

| Audit Type     | Ex     | ternal | Internal |           |  |
|----------------|--------|--------|----------|-----------|--|
|                | Yes/No | Agency | Yes/No   | Authority |  |
| Academic       | yes    |        | yes      |           |  |
| Administrative | yes    |        | yes      |           |  |

6.8 Does the University/ Autonomous College declares results within 30 days?

| For UG Programmes | Yes | No |
|-------------------|-----|----|
| For PG Programmes | Yes | No |

6.9 What efforts are made by the University/ Autonomous College for Examination Reforms?

- More transparent & continuous evaluation,
- > Question bank for students online evaluation of answer scripts,
- Timely publication of result,
- > Internal evaluation includes Quiz, Surprise test& assignment for the students.
- > Emphasis on attendance with marks assigned for it.

6.10 What efforts are made by the University to promote autonomy in the affiliated/constituent colleges?

With support from University, management & full participation of the faculties, staff, students, various stakeholders the Institute has been accorded Academic Autonomy by UGC from 2018-19.

6.11 Activities and support from the Alumni Association

- Participation in Alumni meets & Delivering seminars for the benefit of students.
- Providing placement related exposure to students.
- Providing feedback on academic activities.
- Interacting & delivering seminars to current students on latest trends in technology.

6.12 Activities and support from the Parent – Teacher Association

- Feedbacks taken from parents on academics, facilities, placement, student residence.
- Suggestions are forwarded for action at the appropriate level.

6.13 Development programmes for support staff

1- Various training programmes are organised for support staffs along with orientation programme.

2-Regular training programme on ERP Application & upgradation for staff.

3-Lab. Modernisation programme for Technical Asst.

#### 6.14 Initiatives taken by the institution to make the campus eco-friendly

- 1- Green club established to look at various environmental issues
- 2- Energy conservation is made inside the campus.
- 3- Internal Energy Audit regularly.
- 4- Green campus & No plastic zone

### **Criterion – VII**

### 7. Innovations and Best Practices

- 7.1 Innovations introduced during this academic year which have created a positive impact on the functioning of the institution. Give details.
  - 1- Thrust on ICT enabled courses & classrooms.
  - 2- Course handout, COs & PEOs, course materials uploaded in ERP.
  - 3- Class arrangement, monitoring, attendance & internal marks and their analysis made available for students & their parents.
  - 4- Silicon Health Care Fund for staff.
  - 5- Internal questions based on NBA requirement
- 7.2 Provide the Action Taken Report (ATR) based on the plan of action decided upon at the beginning of the year

| Plan of Action                  | Achievement                        |  |
|---------------------------------|------------------------------------|--|
| University affiliation & audit  | Affiliation from University/ Audit |  |
|                                 | completed.                         |  |
| Inducing research culture       | Funded Research Cell               |  |
|                                 | established with clear guidelines. |  |
| Process of performance          | Carried out in MAY-2018 &          |  |
| appraisal Of faculties & staffs | positive actions taken             |  |
| Eco friendly campus             | Solar panels established.          |  |
| Application for Autonomy        | Accorded Academic Autonomy         |  |
|                                 | by UGC from 2018-19                |  |
| NBA Accreditation               | THREE Programms Accredited.        |  |

7.3 Give two Best Practices of the institution (please see the format in the NAAC Self-study Manuals)

- > E-governance fully implemented in the campus.
- > Faculties are encouraged for higher studies & innovative projects.

#### \*Provide the details in annexure (annexure need to be numbered as i, ii,iii)

7.4 Contribution to environmental awareness / protection

- Green club activities more expanded with emphasis on green campus/ Plastic free zone.
- Thrust on Energy conservation
- Establishment of solar panels.
- Process of Setting up of a STP already started.

7.5 Whether environmental audit was conducted?

7.6 Any other relevant information the institution wishes to add. (for example SWOT Analysis)

#### STRENGTHS:

- 1- Career guidance & placement
- 2- Attrition rate of faculty is low

3-Encouragement for students to do innovative projects & training for entrepreneurship through

Yes

incubation cell.

WEAKNESS:

- 1- Low admission in PG Programmes.
- 2- Slow progress in getting funds for research from funding agencies.
- 3- Retention of qualified faculties.

#### 8. Plans of institution for next year

1-To successfully implement academic autonomy accorded by UGC in curriculum design,

teaching-learning , examination and evaluation.

2-More linkages and collaborations with external organisations

3- More research initiatives after Autonomy and NBA Accreditation.

4-To improve our NIRF Ranking.

5-A successful preparation for 2<sup>nd</sup> cycle NAAC Accreditation next year.

Name Dr.Siba Sankar Nayak

Signature of the Coordinator, IQAC

Name Dr. Saroj Kanta Misra

Signature of the Chairperson, IQAC

\*\*\*

# Annexure I

# Action Taken Report on Feedback

- 1) The feedback from students is discussed in details in appropriate forum and some positive action is taken.
- 2) A proper counselling is done for some faculties with external subject experts.
- 3) Some faculties are advised to take one course & develop the basics.
- 4) Faculties are advised to go for refresher courses and take remedial classes for students.

\*\*\*\*\*